

Technical data sheet

Feedback potentiometer for damper actuators and rotary actuators • Nominal resistance 1 kΩ

- add-on
- add-on



Technical data

Electrical data	Nominal resistance	1 kΩ
	Tolerance	±5%
	Loading capacity	Max. 1 W
	Linearity	±2%
	Resolution	Min. 1%
	Residual resistance	Max. 5% on both sides
	Connection feedback potentiometer	Cable 1 m, 3 x 0.75 mm ² halogen-free
Safety	Protection class IEC/EN	III Safety extra-low voltage
	Protection class UL	UL Class 2 Supply
	Degree of protection IEC/EN	IP54
	Degree of protection NEMA/UL	NEMA 2, UL Enclosure Type 2
	EMC	CE according to 2014/30/EU
	Certification IEC/EN	IEC/EN 60730-1 and IEC/EN 60730-2-14
	Certification UL	cULus according to UL 60730-1A, UL 60730-2- 14 and CAN/CSA E60730-1:02
	Mode of operation	Туре 1
	Rated impulse voltage supply	0.8 kV
	Control pollution degree	3
	Ambient temperature	-3050°C
	Non-operating temperature	-4080°C
	Ambient humidity	95% r.h., non-condensing
	Maintenance	Maintenance-free
Weight	Weight	0.19 kg

Safety notes

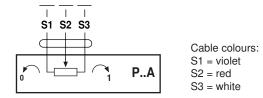


- The device must not be used outside the specified field of application, especially not in aircraft or in any other airborne means of transport.
- Only authorised specialists may carry out installation. All applicable legal or institutional installation regulations must be complied during installation.
- The device may only be opened at the manufacturer's site. It does not contain any parts that can be replaced or repaired by the user.
- · Cables must not be removed from the device.
- The device contains electrical and electronic components and must not be disposed of as household refuse. All locally valid regulations and requirements must be observed.

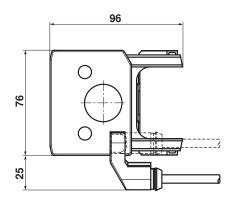
P1000A	Feedback potentiometer for damper actuators and rotary actuators		
Product features			
Mode of operation	A carrier plate uses adaption to make a positive fit on the spindle clamp (damper actuators) or on the position indication (rotary actuators) and transfers the position directly to the feedback potentiometer.		
Application	n The feedback potentiometer unit is used for modulating damper control in connectior with controllers with fixed feedback. The feedback potentiometers can also be used i conjunction with commercially available systems for damper position indication or as positioners for parallel running actuators.		
Simple direct mounting	The feedback potentiometers are attached directly by the spindle clamp (damper actuators) or on the position indication (rotary actuators). The guiding grooves between the housing and the switch ensure a tightly sealing fit.		

Electrical installation

Wiring diagrams



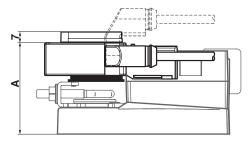
Dimensions [mm]

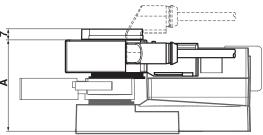


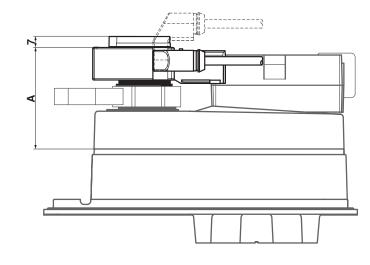
Dimensional drawings

Α		Α
66	LMQA	80
69	NMQA	83
71	SMQA	89
71	NKQA	87
78	GKA	94
	66 69 71 71	66 LMQA 69 NMQA 71 SMQA 71 NKQA

	Α		Α
TRA., LRA	66	LRQA	80
NRA.	69	NRQA	83
SRA	71	GRKA	94
GRA	78		







A DR..A. 78